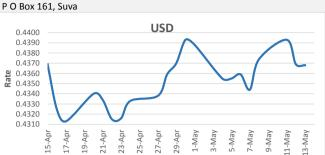
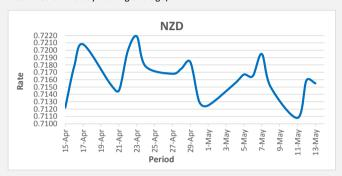


371 Victoria Parade, Suva



FJD weakened against USD by 01 points. USD monthly average for this month is at 0.4370. The best importer rate for this month was at 0.4393 and the best exporter for this month was at 0.4514 (USD Importer rate has weakened on a 3 day moving average).

Period



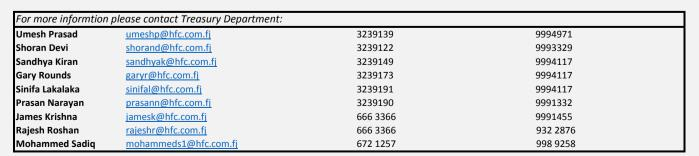
FJD weakened against NZD by 04 points. NZD monthly average for this month is at 0.7151. The best importer rate for this month was at 0.7195 and the best exporter rate was at 0.7438 (NZD importer rate has strengthened on a 3 day moving average).



FJD weakened against EUR by 13 points. EUR monthly average for this month is at 0.4037. The best importer rate for this month was at 0.4072 and the best exporter rate was at 0.4103 (EUR Importer rate has weakened on a 3 day moving average).

## **Major Market-Daily movers**

- \*13/05 AUD Wage Price Index (QoQ) (Q1)
- \*13/05 NZD RBNZ Interest Rate Decision
- \*13/05 GBP Industrial Production (MoM & YoY) (MAR)
- \*13/05 USD Core Consumer Price Index (MoM(APR) Result: -0.4% against forecast of -0.1%



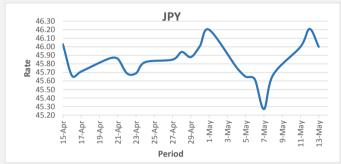
## Foreign Exchange Commentary

SWIFT: HFCLFJFJ BSB: 129-010

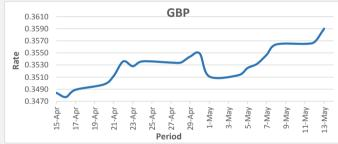
13-05-2020



FJD strengthened against AUD by 20 points. AUD monthly average for this month is 0.6749. The best importer rate for this month was at 0.6786 and the best exporter rate for this month was at 0.6951 (AUD importer rate has strengthened on a 3 day moving average).



FJD weakened against JPY by 0.21 points. JPY monthly average for this month is 45.84. The best importer rate for this month was at 46.21 and the best exporter rate is 48.27 (JPY importer rate has strengthened on a 3 day moving average).



FJD strengthened against GBP by 22 points. GBP monthly average for this month is at 0.3546. The best importer rate for this month was at 0.3590 and the best exporter rate is at 0.3591 (GBP Importer rate strengthened on a 3 day moving average).